

SIL MUTUAL FUND EMPLOYER LUMP SUM SCHEME

SIL New Zealand Share Fund

This fund update was first made publicly available on: 26 September 2019

What is the purpose of this update?

This document tells you how the SIL New Zealand Share Fund has performed and what fees were charged. The document will help you to compare the fund with other funds. Superannuation Investments Limited prepared this update in accordance with the Financial Markets Conduct Act 2013. This information is not audited and may be updated.

Description of this fund

The SIL New Zealand Share Fund invests mainly in New Zealand equities. Investments may include:

- equities in companies that are listed or intend to list on the New Zealand stock exchange, and
- cash and cash equivalents.

The fund aims to achieve a return (after the fund charge and before tax) on average over rolling three year periods that outperforms the relevant market index.

Total value of the fund (\$)	540,937
Number of investors in the fund	9
The date the fund started	31 March 1992

What are the risks of investing?

Risk indicator for the SIL New Zealand Share Fund:



The risk indicator is rated from 1 (low) to 7 (high). The rating reflects how much of the value of the fund's assets goes up and down. A higher risk generally means higher potential returns over time, but more ups and downs along the way.

 $To \ help \ you \ clarify \ your \ own \ attitude \ to \ risk, \ you \ can \ seek \ financial \ advice \ or \ work \ out \ your \ risk \ profile \ at \ www.sorted.org.nz/tools/investor-kickstarter.$

Note that even the lowest category does not mean a risk-free investment, and there may be other risks that are not captured by this rating.

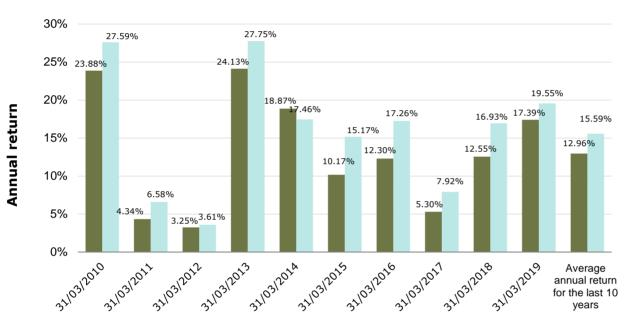
This risk indicator is not a guarantee of a fund's future performance. The risk indicator is based on the returns data for the five years ended 30 June 2019. While risk indicators are usually relatively stable, they do shift from time to time. The risk indicator will continue to be updated in future fund updates.

How has the fund performed?

	Average over past five years	Past year		
Annual return				
(after deductions for charges and tax)	12.38%	14.39%		
Annual return				
(after deductions for charges but before tax)	13.67%	15.50%		
Market index annual return				
(reflects no deduction for charges and tax)	16.77%	18.60%		

The market index annual return shows the return of the S&P/NZX50 Total Return Index (with imputation credits re-invested). Additional information about the market index is available in the statement of investment policy and objectives on the scheme register at www.disclose-register.companiesoffice.govt.nz.

Annual return graph



- Fund annual return (after deductions for fund charges and tax)
- Market index annual return (reflects no deduction for fund charges and tax)

This shows the return after fund charges and tax for each of the last 10 years ending 31 March. The last bar shows the average annual return for the last 10 years, up to 30 June 2019.

Important: This does not tell you how the fund will perform in the future.

Returns in this update are after tax at the highest prescribed investor rate (PIR) of tax for an individual New Zealand resident. Your tax may be lower.

What fees are investors charged?

Investors in the SIL New Zealand Share Fund are charged fund charges. In the year to 30 June 2019 these were:

% of net asset value
0.94%
0.94%
0.84%
0.10%
0.00%
Dollar amount per investor
\$0

Investors are not currently charged individual action fees for specific actions or decisions (for example, for withdrawing from or switching funds).

Small differences in fees and charges can have a big impact on your investment over the long term.

Example of how this applies to an investor

Sarah had \$10,000 in the fund at the start of the year and did not make any further contributions. At the end of the year, Sarah received a return after fund charges were deducted of \$1,439 (that is 14.39% of her initial \$10,000). Sarah also paid \$0 in other charges. This gives Sarah a total return after tax of \$1,439 for the year.

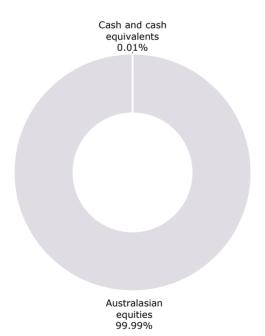
What does the fund invest in?

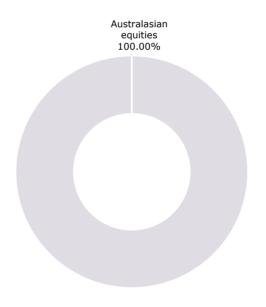
Actual investment mix²

This shows the types of assets that the fund invests in.

Target investment mix²

This shows the mix of assets that the fund generally intends to invest in.





Top 10 investments

	Name	Percentage of fund net assets	Туре	Country	Credit rating (if applicable)
1	A2 Corp Ltd	10.81%	Australasian equities	New Zealand	
2	Fisher and Paykel Healthcare	8.16%	Australasian equities	New Zealand	
3	Auckland International Airport	8.07%	Australasian equities	New Zealand	
4	Spark New Zealand Ltd	7.35%	Australasian equities	New Zealand	
5	Meridian Energy Ltd	6.31%	Australasian equities	New Zealand	
6	Contact Energy Ltd	5.75%	Australasian equities	New Zealand	
7	Ryman Healthcare Ltd	5.49%	Australasian equities	New Zealand	
8	Mainfreight Ltd	4.47%	Australasian equities	New Zealand	
9	Fletcher Building Ltd	4.14%	Australasian equities	New Zealand	
10	Infratil Ltd	3.76%	Australasian equities	New Zealand	

The top 10 investments make up 64.31% of the net asset value of the fund.

Key personnel

This shows the directors and employees who have the most influence on investment decisions in relation to the fund.

Name	Current position	Time in current position	Previous or other current position	Time in previous or other current position
Paul Huxford	Chief Investment Officer, New Zealand	12 months	Acting Chief Investment Officer, ANZ New Zealand Investments Limited	3 months
Craig Brown	Portfolio Manager, Australasian Equities	4 years and 11 months	Senior Investment Analyst, ANZ New Zealand Investments Limited	6 years and 6 months
Max Lesser	Fund Manager	10 months	Senior Investment Analyst (contractor), ANZ New Zealand Investments Limited	5 months
Andrew Mortimer	Fund Manager	10 months	Senior Investment Analyst (contractor), ANZ New Zealand Investments Limited	10 months
George Lawrence	Equity Analyst	1 year and 10 months		

Further information

You can also obtain this information and some additional information from the offer register at www.disclose-register.companiesoffice.govt.nz.

Notes

- 1. Our fund charges are inclusive of GST, where applicable.
- 2. The target and actual investment mix of this fund are based on:
- the cash and cash equivalents held by the fund, and
- $\mbox{-}$ the asset class of the underlying fund in which the fund invests.

They are not based on the cash and cash equivalents or any other assets held by the underlying fund.



